

## LİTPA QUANTUM EVO

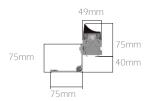
## IP66




QTM/EVO



Adjustable Mounting Bracket



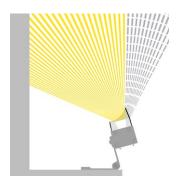


The integrated sealing lens structure on the body surface allows the luminaire to be successfully used in outdoor applications. It provides excellent comfort thanks to its special lens and light cutter structure in areas where light escape is not desired.

However, it does not compromise light efficiency.

Code	а
QTM/EVO 50	505 mm
QTM/EVO 100	995 mm





Code	QTM/EVQ 50	QTM/EVO 100
	GIIVI/EVO 30	GIM/EVO 100
LED Type	High efficiency Power LED	
LED Quantity	12pcs	24pcs
System Power	27W	54W
Light Flux	2.700lm	5.400lm
Body	Aluminum extrusion	
Cooler	Cooling from the body surface	
Diffuser	Polycarbonate	
Optic	High efficiency lens	
Colour Temperature	3000K - 4000K - 5000K, red, blue, green, amber	
Accessory	Waterproof connector	